

# OFFSHORE MANAGED FUND

#### Fund Fact Sheet as at 30 March 2022

#### **Fund Objective**

The Global Managed Portfolio aim to preserve capital while generating current income and moderate long-term capital growth.

#### Strategy

Investments are allocated between offshore fixed income securities, combined with foreign stocks and interest-bearing cash assets, depending upon market conditions. The fund invests funds from the following unit linked insurance policies:

Product code	Product name
ULG1	Offshore Investment Plan
SPOI	Single Premium Offshore Investment
MFRA	Tapologo Multi Fund Retirement Annuity

#### **Fund Information**

Fund Size: P 335 Million

Fund Manager: Botswana Insurance Fund Management (BIFM)

Dec 21 Unit Price: P 4.46
Mar 22 Unit Price: P 4.18

## Why Choose This Fund?

This fund is suitable for the investor who wishes to generate long-term capital growth and has a high risk appetite

## Charges and Fees

Policy fee of **P25 per month** Admin Chrage of **2.9% per annum** 

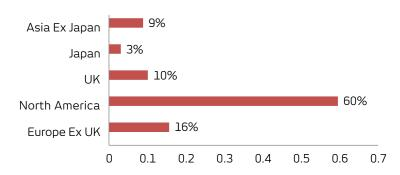
Asset Management Charge: 0.5% p.a

Switch fee: P100 per switch after the first 3 free switches

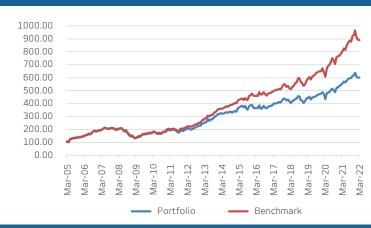
## **Risk Rating**



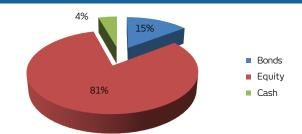
## Top 5 Offshore Equities Geographic Exposure



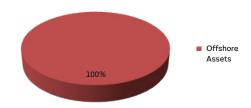
#### **Performance Chart**



## **Asset Allocation**



## **Geographical Asset Allocation**



## **Quarterly Commentary**

## Commentary

#### Offshore Equities

The Bifm World Equity Fund shed value over the first quarter of the year, losing 5.75% in BWP terms. Despite the loss in value, the Fund outperformed the benchmark MSCI World Index by 1.90%, as it lost 7.65% in value. The fund lost 3.20% of its value in USD terms whilst the benchmark lost 5.15%. Over the twelve months ending March 2022, the fund performance was positive in BWP and USD terms.

#### Offshore Bonds

Q1 2022 proved the worst performance period for the Bifm Global Bond Fund since its inception in 2013. The Fund lost 6.39% in US Dollar terms in Q1 against 6.16% for the benchmark (BarCap Global Aggregate Bond Index). Benchmark yields across the developed markets ended sharply higher by the end of the quarter, driven by a worsening inflation outlook and central bank hawkishness. The underperformance is mainly attributable to Fund's overweight allocation to the North America region, where yields rose the most.

#### Market Outlook

Looking ahead into 2022, the economic and market outlook are currently more uncertain than at most points in the cycle. The Russian invasion of Ukraine has only increased the uncertainty of the outlook for inflation, as that event has created additional pressure on the supply of both hard and soft commodities. Importantly, this is in addition to the post-COVID stimulus inflationary pressures that have been the initial cause of the increased prevalence of inflation.